



Heard. Not seen.

Easy specification, tool-free installation, plug-and-play operation. Here's everything you need to know about Dynaudio Custom Install.

4 Performance series They're all but invisible, but you'll know they're there. Dynaudio Custom Install

10 Studio series 14 Studio LCR

18 Subwoofer

22 About Dynaudio

It shouldn't be hard to get great sound. When we set out to design our custom-install architectural speakers, we knew they had to be simple to understand, neat and easy to install, and flexible enough to work in even the most challenging listening environments.

takes everything we know about speaker design... and tailors it just for you.

Most importantly, our range of in-ceiling and in-wall speakers had to sound every bit as good as our acclaimed free-standing hi-fi and pro-audio models. There was no room for compromise - and we didn't stop until we'd nailed it.

The whole Dynaudio Custom Install range harnesses the same core technology, expertise, fanatical attention to detail and sheer love of music that's made our hi-fi, professional studio and in-car speakers so celebrated. It's the same stuff – it's just inside the walls instead of in front of them.

It's a system that works around you, too. Pick between our in-wall or in-ceiling speakers, or even combine the two. The frames can then be pre-installed during renovation and decorating, or retrofitted into existing cavities. You can even paint their magnetic grilles to suit your décor. And then, when it's time, fine-tune the speakers' positions - so everything's exactly right, first time.

When you hear Dynaudio Custom Install, you're hearing decades of research, care and pride. Only this time, it's tailored just for you.

2 | Dynaudio Custom Install Dvnaudio Custom Install 3

Dynaudio Custom Install Performance series


The right fit for hi-res listening and distributed audio. It's as simple as that.

The Performance series brings true Dynaudio hi-fi quality to the tightest cavities in ceilings and walls. No more having to choose between deep and shallow versions of in-wall and in-ceiling speakers when specifying a system. No more having to choose between performance and fit. And no more fiddly install processes: just twist and lock into place.


We've developed ingenious ways of putting everything that makes our speakers legendary – soft-dome tweeters, MSP drivers, large voice-coils and powerful magnets - into a form that lets you work around the nasty surprises you find behind the drywall. And the sound? Simply jaw-dropping. Naturally.

Don't compromise. Just fit, finish and enjoy.













P4-LCR50 P4-W80

Model	P4-W65	P4-W80	P4-LCR50
Туре	Two-way in-wall	Two-way in-wall	Two-way in-wall
Drivers	Tweeter: 28mm (11/sin); mid/bass: 165mm (61/sin)	Tweeter: 28mm (11/sin); mid/bass: 200mm (8in)	Tweeter: 28mm (11/sin); mid/bass: 2x130mm (5in)
Frequency response (+/- 3dB)	46Hz – 20kHz	46Hz – 20kHz	42Hz – 20kHz
Impedance (nominal/minimum)	8Ω / 5Ω	8Ω / 5Ω	4Ω / 3.2Ω
Sensitivity (dB SPL [2.83V / 1m])	87.5dB	89dB	89dB
Continuous power*	40W	50W	50W
Long term power*	80W	160W	100W
Tweeter level options	-3dB, 0dB, +3dB	-3dB, 0dB, +3dB	+3dB, 0dB, -3dB
Dimensions (W x H x D)	198 x 296 x 63mm (7¾ x 111½6 x 2½in)	237 x 392 x 77mm (95/16 x 153/6 x 3in)	360 x 195 x 77mm (14½ x 7¾ x 3in)
Cut-out dimensions	175 x 275mm (6% x 10 ¹³ /1sin)	215 x 370mm (8½ x 14½sin)	175 x 340mm (6% x 13%in)
Grille options	Rectangular	Rectangular	Rectangular

4 | Dynaudio Custom Install Dynaudio Custom Install 5

 $^{^{\}star}$ Measured according to IEC 60268-5 using a pink noise input signal. 'Continuous' is 100 hours of operation. 'Long-term' is 10 cycles of one minute on and two minutes off.

Fit and finish

The low-profile magnetic grilles snap into place in exactly the correct position. You can also paint them to match the room's décor.









P4-C65	P4-DVC65	P4-C80
Two-way in-ceiling	Two-way in-ceiling	Two-way in-ceiling
Tweeter: 28mm (11/sin); mid/bass: 165mm (61/sin)	2x tweeter: 28mm (11/sin); mid/bass: 165mm (61/sin)	Tweeter: 28mm (11/sin); mid/bass: 200mm (8in)
46Hz – 20kHz	46Hz – 20kHz	42Hz – 20kHz
8Ω / 5Ω	2x 4Ω / 2x 3.2Ω	8Ω / 5Ω
87.5dB	87.5dB	89dB
40W	2x 20W	50W
80W	2x 40W	160W
-3dB, 0dB, +3dB	-3dB, 0dB	-3dB, 0dB, +3dB
Pivoting 360°	Fixed	Pivoting 360°
Ø 232mm / 72mm (Ø 9½ / 2½in)	Ø 232mm / 76mm (Ø 91/2 / 3in)	Ø 280mm / 90mm (Ø 11 / 31/16in)
Ø 210mm (Ø 81/4in)	Ø 210mm (Ø 81/4in)	Ø 260mm (Ø 101/4in)
Round (supplied) square (optional)	Round (supplied) square (optional)	Round (supplied) square (optional)
	Two-way in-ceiling Tweeter: 28mm (1½in); mid/bass: 165mm (6½in) 46Hz – 20kHz 8Ω / 5Ω 87.5dB 40W 80W -3dB, 0dB, +3dB Pivoting 360° Ø 232mm / 72mm (Ø 9½ / 2½in) Ø 210mm (Ø 8¼in) Round (supplied)	Two-way in-ceiling Two-way in-ceiling Tweeter: 28mm (1½in); mid/bass: 165mm (6½in) 46Hz – 20kHz 46Hz – 20kHz 46Hz – 20kHz 8Ω / 5Ω 2x 4Ω / 2x 3.2Ω 87.5dB 40W 2x 20W 80W -3dB, 0dB, +3dB Pivoting 360° Fixed Ø 232mm / 72mm (Ø 9½ / 2½in) Ø 210mm (Ø 8¾in) Round (supplied) Two-way in-ceiling 2x tweeter: 28mm (1½in), mid/bass: 165mm (6½in) 2x 40k-20kHz 46Hz – 20kHz 2x 4Ω / 2x 3.2Ω 87.5dB 40W 2x 20W 80W -3dB, 0dB Fixed Ø 232mm / 76mm (Ø 9½ / 3in)

^{*} Measured according to IEC 60268-5 using a pink noise input signal.

'Continuous' is 100 hours of operation. 'Long-term' is 10 cycles of one minute on and two minutes off.

6 | Dynaudio Custom Install | 7

Performance series

Fire-rated back-box

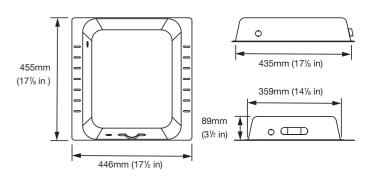


Safety first if the temperature rises.

The Dynaudio fire-rated back-box is a shallow-depth metal enclosure for use with all our Performance series in-ceiling and in-wall speakers.

The casing is filled with Morgan Superwool Plus lining for temperature resistance up to 1200°C for one hour in accordance with local building regulations.

It mounts in standard 16-inch-on-centre stud-bays - no cutting required.



Model	Dynaudio FRBB-S
Туре	Fire-rated back-box
Dimensions (W x H x D)	446 x 455 x 89mm (17½ x 17% x 3½in)
Internal volume	18L

8 | Dynaudio Custom Install Dynaudio Custom Install 9

Dynaudio Custom Install **Studio series**

Hair-raising quality for active listening, media rooms, home cinema and more.

When you want audio to grab your audience, stop them in their tracks and captivate them, you need a special-sounding system. The Studio range is that system.

We've used elements taken directly from our award-winning home hi-fi and pro studio products and engineered them into a form that fits discreetly into in-wall and in-ceiling specifications without making the compromises you might find elsewhere. They're a breeze to install thanks to their clever frame-locking system, and the ceiling models are easy to fine-tune in place using their innovative rotating speaker/tilting tweeter assembly.

Quality sound, installed where you need it – and focussed where your client wants it.







S4-W65





Model	S4-W65	S4-W80
Туре	Two-way in-wall	Two-way in-wall
Drivers	Tweeter: 28mm (11/sin); mid/bass: 165mm (61/sin)	Tweeter: 28mm (11/sin); mid/bass: 200mm (8in)
Frequency response (+/- 3dB)	55Hz – 20kHz	45Hz – 20kHz
Impedance (nominal/minimum)	8Ω / 5Ω	8Ω / 5Ω
Sensitivity (dB SPL [2.83V / 1m])	87.5dB	89.0dB
Continuous power*	50W	100W
Long-term power*	125W	140W
Tweeter level options	-3dB, 0dB, +3dB	-3dB, 0dB, +3dB
Dimensions (W x H x D)	198 x 296mm / 90mm (7¾ x 11 ¹¹ / ₁₆ in / 3 ⁹ / ₁₆ in)	237 x 392mm / 99mm (9 ⁵ / ₁₆ x 15 ³ / ₈ in / 3 ¹⁵ / ₁₆ in)
Cut-out dimensions	175 x 275mm (6% x 10 ¹³ / ₁₆ in)	215 x 370mm (8½ x 14%in)
Grille material	Painted steel	Painted steel
Grille options	Rectangular	Rectangular
Grille attachment	Magnetic	Magnetic
Grille finish	White (paintable)	White (paintable)


 $^{^{\}star}$ Measured according to IEC 60268-5 using a pink noise input signal.

10 | Dynaudio Custom Install Dynaudio Custom Install 11

^{&#}x27;Continuous' is 100 hours of operation. 'Long-term' is 10 cycles of one minute on and two minutes off.

Total control

The in-ceiling speaker unit can rotate in its frame to direct the woofer to the listening position, and the tweeter











Model	S4-C65	S4-DVC65	S4-C80
Туре	Two-way in-ceiling	Two-way in-ceiling	Two-way in-ceiling
Drivers	Tweeter: 28mm (11/sin); mid/bass: 165mm (61/sin)	2x tweeter: 28mm (11/sin); mid/bass: 165mm (61/2in)	Tweeter: 28mm (11/sin); mid/bass: 200mm (8in)
Frequency response (+/- 3dB)	55Hz – 20kHz	50Hz – 20kHz	45Hz – 20kHz
Impedance (nominal/minimum)	8Ω / 5Ω	2x 4Ω / 2x 3.2Ω	8Ω / 5Ω
Sensitivity (dB SPL [2.83V / 1m])	87.5dB	83.5dB	89dB
Continuous power*	50W	2x 50W	100W
Long-term power*	125W	2x 100W	140W
Tweeter level options	-3dB, 0dB, +3dB	-3dB, 0dB	-3dB, 0dB, +3dB
Tweeter orientation	Three tilt angles	Three tilt angles	Three tilt angles
Mid/bass orientation	18° x 360°	18° x 360°	18° x 360°
Dimensions/depth	Ø 232mm / 155mm (Ø 91⁄ain / 61⁄ain)	Ø 232mm / 167mm (Ø 9½in / 6¾in)	Ø 280mm /163mm (Ø 11in / 6 ⁷ /₁₅in)
Cut-out dimensions	Ø 210mm (Ø 81/4in)	Ø 210mm (Ø 81/4in)	Ø 260mm (Ø 101/4in)
Grille material	Painted steel	Painted steel	Painted steel
Grille options	Round (supplied) / square	Round (supplied) / square	Round (supplied) / square
Grille attachment	Magnetic	Magnetic	Magnetic
Grille finish	White (paintable)	White (paintable)	White (paintable)

^{*} Measured according to IEC 60268-5 using a pink noise input signal.

'Continuous' is 100 hours of operation. 'Long-term' is 10 cycles of one minute on and two minutes off.

12 Dynaudio Custom Install Dynaudio Custom Install 13

Dynaudio Custom Install **Studio LCR**

The modular custom install system that places quality front and centre.

No stud-cutting. No restrictions. No hassle. The Studio LCR system lets you create personalised vertically or horizontally oriented left, centre and right three-way speaker channels while allowing simplified installation – even letting you work around studs or matching the dimensions of the TV for a cleaner look.

That means you can meet exact SPL requirements with ease, including THX and Dolby reference levels at up to 4m listening distance.

The system's modular design means incredible flexibility: the S4-LCR65MT mid/tweeter and S4-LCR65W woofer modules fit around standard 16in studs (so you don't have to cut them).


You can position the tweeter either way up and at any height in the array (so the listener gets total focus). And the modules are easily connected using speaker wire, with their frames either connected together and installed in a single cut-out, or spaced apart in multiple cut-outs to create a single channel.

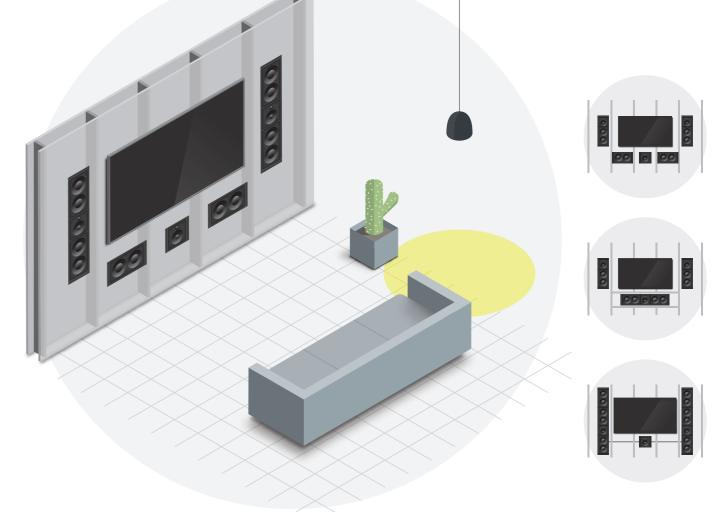
Each module uses a passive crossover with a three-position switch on the mid/tweeter module pre-configured to typical LCR channel configurations that use one or two connected woofer modules. There's also a bypass position to enable a vast number of fully active and completely customised S4-LCR65 system set-ups with external DSP processing and a dedicated amp channel for every driver in each channel.

And, like the rest of the Dynaudio Custom Install range, all the modules mount into their frames without any tools required.



S4-LCRMT






Model	S4-LCRMT	S4-LCR65W
Туре	Two-way in-wall mid/tweeter module	Twin-driver in-wall bass module
Drivers	Tweeter: 28mm (11/sin); mid/bass: 100mm (4in)	2x 165mm (6½in)
Frequency response (+/- 3dB)	250Hz – 20kHz	35 – 300Hz
Impedance (nominal/minimum)	8Ω / 5Ω	8Ω / 4.6Ω
Sensitivity (dB SPL [2.83V / 1m])	89±3dB (250Hz – 20KHz)	86±3dB (40Hz - 250Hz)
Continuous power*	50W	50W
Long-term power*	150W	200W
Tweeter level options	+3dB, 0dB, -3dB	N/A
Dimensions (W x H x D)	235 x 213 / 90mm (9½ x 8¾ / 3½in)	395 x 213mm / 90mm (15½ x 8% / 3½in)
Cut-out dimensions	190 x 213mm (7½ x 8%in)	190 x 373mm (7½ x 14½6in)
Grille material	Painted steel	Painted steel
Grille options	Rectangular	Rectangular
Grille attachment	Magnetic	Magnetic
Grille finish	White (paintable)	White (paintable)

 $^{^{\}star}$ Measured according to IEC 60268-5 using a pink noise input signal.

14 | Dynaudio Custom Install | 15

^{&#}x27;Continuous' is 100 hours of operation. 'Long-term' is 10 cycles of one minute on and two minutes off.





Custom grille
Want more? You've got it. Just cut
it to fit and install the end-caps for
a seamless appearance. All grilles
are 230mm (9in) in height

1x S4-LCRMT + 2x S4-LCR65W

1x S4-LCRMT + 1x S4-LCR65W Want to combine a woofer module with a midrange? There's a grille for that too

1x S4-LCR65W

Rectangular grille for the twin-woofer module

1x S4-LCRMT

Square grille for the midrange/ tweeter module

1319mm (5115/16in)

985mm (38¾ in)

614mm (24³/16 in)

424mm (1011/16 in)

264mm (103/s in)

Dynaudio Custom Install 17 16 | Dynaudio Custom Install

Dynaudio Custom Install **Sub RCC**

A new foundation for custom audio: clear, deep, undistorted bass that dives all the way down to 16Hz.

High-quality low-frequency delivery for the most demanding installation projects. Sub RCC installs in walls and ceilings, either on the surface or into standard 2x4 stud-bays either before or after construction (and we've included brackets for both situations in the box).

It uses four drive-units in a clever opposed Reactance Cancellation Configuration (RCC) that's derived from our professional studio subwoofers. This eliminates vibrations to leaving only the acoustic energy – and truly high-calibre bass performance.

We have partnered with Audio Control for the system amplification, using their RS500 amplifier. The RS500 allowed our engineers to maximise the performance of the Sub RCC's four long throw race track woofers through sophisticated DSP tuning, which comes pre-loaded on the amplifier, keeping the set up nice and simple.






Sub RCC with surface-mount plates



Pre-construction mount with slimline grille





Model	Sub RCC
Туре	In-wall subwoofer
Drivers	4x 3x6in long-throw
Performance frequency response (+/- 3 dB)	20Hz – 145Hz
Impedance (nominal/minimum)	8Ω / 5Ω
Sensitivity (dB SPL [2.83 V/1 m])	92dB
Continuous power*	160W
Long term power*	400W
Dimensions pre-fit (W x H x D)	355 x 354 x 101mm (14 x 14 x 4in)
Dimensions retro-fit (W x H x D)	400 x 400 x 101mm (15 ¾ x 15 ¾ x 4in)
Cut-out dimensions retro-fit	366 x 366mm (14 % x 14 %in)

Model	Audio Control RS500 DSP
Continuous Power output	500W into 4Ω and 8Ω
Maximum load	2 * Sub RCC
Frequency response	15Hz – 350Hz
S/N Ratio	> 98dB, A-Wtd, Ref. Full Output
Input	1 XLR, 1 LFE, 2 RCA, 1 Speaker Level
Loop outputs	1 XLR 1LFE 2 RCA
Power	230VAC, 50/60Hz
Dimensions (W x H x D)	430 x 445 x 45 (1U)mm (17 x 17 ¹ / ₂ x 1 ³ / ₄ (1U)in)

* Measured according to IEC 60268-5 using a pink noise input signal.

'Continuous' is 100 hours of operation.
'Long-term' is 10 cycles of one minute on and two minutes off.

18 | Dynaudio Custom Install | Surface-mount with magnetic grille | 19

About Dynaudio

Making hi-fi right from the start

Back in 1977 Dynaudio's founder, Wilfried Ehrenholz, decided that the off-the-shelf speakers available at the time weren't telling the whole truth. He and his colleagues started out by putting drivers made by other companies into tweaked cabinets, with crossovers designed and built in-house. But they still weren't right: the drivers weren't up to par. And we all know there's only one way to get something right if no one else can do it...

But it wasn't just a dive-straight-in job. They did their homework. Dynaudio was reaching for the next level; a level its established competitors – some of whom were leviathans of the hi-fi industry – either couldn't get to, or hadn't even realised existed. The goal? To stop picking apart frequencies and just... sit. Listen. Enjoy. "If a musician expresses what's in the music, when you listen to it you aren't analysing it, it's just emotion," Wilfried said.

That philosophy – that pursuit of truth through emotion – permeates the entire company. There's always another level to hit. "I'm very proud that we kept all our principles from the beginning; we didn't have to change anything. Most concepts we started are still valid after more than 40 years," Wilfried said.

The drivers sit at the heart of it all. We develop and manufacture them ourselves – right down to magnetising the magnets and winding the voice-coils. Winding is an automated process these days (although even the robots we built can't escape the eagle eyes or ears of our quality-control people), but at one point even this was done by expert pairs of hands.









We kept all our principles from the beginning. Most concepts we started are still valid after more than 40 years. Most of our voice-coils are aluminium instead of copper. It's lighter, which lets us double the coil diameter for any given weight. It also lets us use longer windings for longer driver excursion and better heat dissipation. (In English, that means we have tighter control over the sound.) Others are made from copper when we need extra power. We use the best material for the job... which means you get the best performance we can deliver.

There are some details you won't even see – like the spider. That's the springy piece of material that acts as the voice-coil's suspension. It controls how much the coil moves back and forth, and how much air there is behind the speaker cone. We've improved its symmetry by measuring, simulating and, ultimately, listening. It all sits in the basket. That's the physical housing for the whole driver motor. We've spent just as much time refining it as we have every other part of our speakers. It's made to reduce turbulence behind the driver, which, again, helps them sound their best.

Then there are our signature soft-dome tweeters. We've been refining our designs ever since we started the company: geometry, shape, materials, stiffness... even the precision coating. Because Dynaudio tweeters aren't made of metal, they have a flatter, more linear frequency response – which means more honest performance.

But, in the end, it all comes down to our people. They're fanatical about what they do, and they're incredibly proud of what they produce. We hope you'll be proud to specify our speakers in your projects, too.

20 | Dynaudio Custom Install |




About Dynaudio **Home, car, studio and beyond**

You'll find Dynaudio products in homes, recording studios and cars all over the world. We've built an audio ecosystem like no other.

When you listen to a Dynaudio speaker, wherever you're playing it, you're listening to more than 45 years of experience. But more than that, you're listening to everything the artist who recorded the track wants you to hear. In many cases you can draw a line right from the original recording to your listening space – our studio speakers are used all over the world, outputting nothing but the artists' raw emotion. And that shines through when you're sitting in your living room, your home cinema or even your car listening to our speakers, too. They tell the truth; nothing more, nothing less.

We are Dynaudio, and we've been making quality loudspeakers since 1977.



Think of your favourite record or movie. Chances are, Dynaudio Pro speakers were used in its production.



We make high-end audio systems for Volkswagen - so you can feel more relaxed when you get out of the car than you were when you got in.



Dynaudio Labs

We don't leave anything to chance. Our R&D department, Dynaudio Labs, is full of brilliant minds and cutting-edge technology... including Jupiter, our massive, state-of-the-art 13 x 13 x 13m robotic measuring facility.

22 | Dvnaudio Custom Install Dvnaudio Custom Install 23

Dynaudio A/S

8660 Skanderborg Denmark

dynaudio.com

All text and image copyrights reserved.

Subject to change without notice.

Item no. 466730D

